

22.26m 3,500
Annual Footfall\*

Provided the meridiant by marketing the meri

FREE Car Park Spaces

683k Catchment Population














NEW LOOK RIVER ISLAND MATALAN PRIMARK®



Cwmbran is the only "new town" development in South Wales and is an established commercial location.

- Prime location in the town centre
- The town centre has 3,500 free car parking spaces and a dedicated bus station
- 7kW twin Electric Car charging points
- Cwmbran currently ranks in the top 4% of centres nationally for spend potential.
- Over 1M sq ft of Retail, Leisure, Office & Residential Accommodation



## **Drive Times**

Newport	14 minutes
Abergavenny	30 minutes
Cardiff	35 minutes
Bristol	44 minutes
Swansea	1 hour 11 minutes

Source: Google Maps Feb 22 (by Car)



3,500 FREE Car Park Spaces



TOP4% of centres nationally

22.26m
Annual Footfall\*

90,000 sq.ft

Leisure & entertainment development

vue







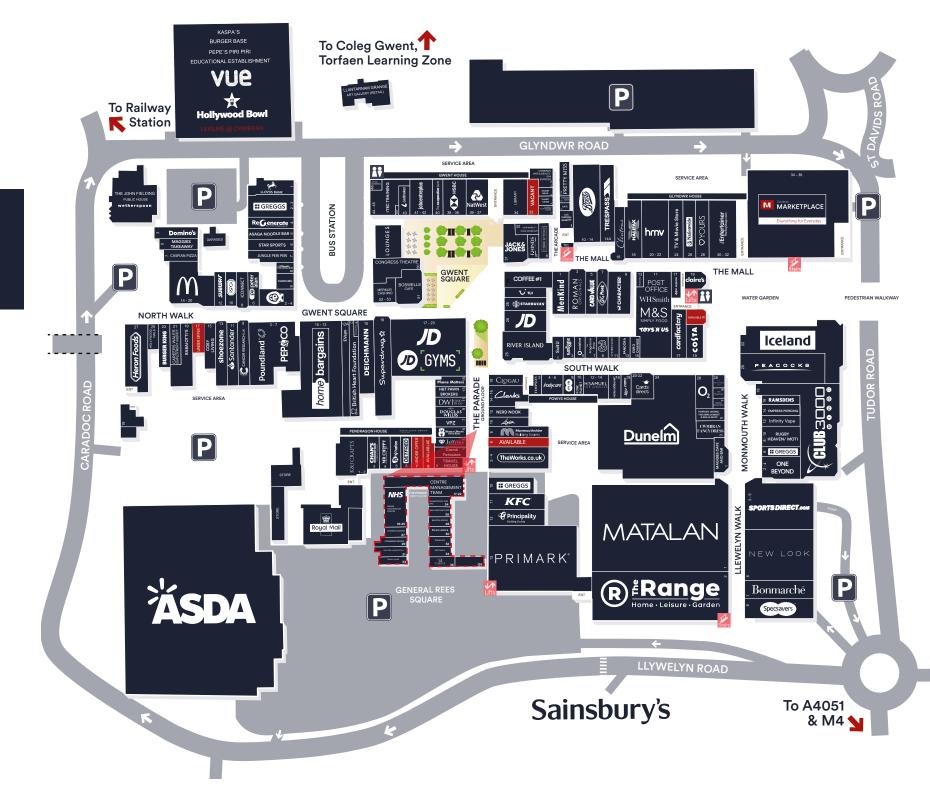
180 Retail Units







Click here to view all vacant properties





## **CWMBRAN**

## Catchment

Cwmbran's catchment contains a population of 683,000 residents, with 305,500 in the core catchment (primary and secondary segments), from which it draws 81% of its shoppers. The age of the population is broadly in line with the UK and Welsh average, dominated by ages 25-64.

Cwmbran's residents have an annual spend potential of £4.6 billion on non grocery items, with the equivalent shopper spend totalling £862m.

The large catchment spans north beyond Abergavenny and south encompassing Newport.

# Demographics 43%

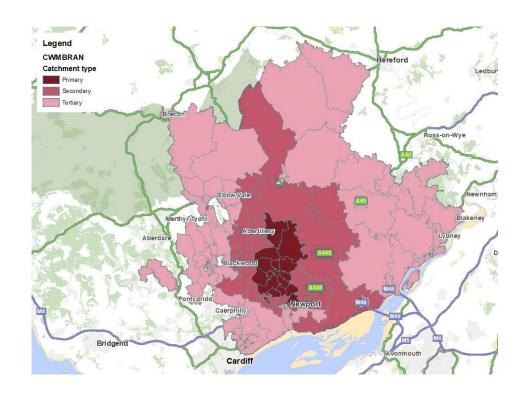
of Cwmbran's catchment are: Young Family Groups, Modest Means and Striving Families. These local customers are well aligned to the mass market and value focused brand mix within the centre.


With a diverse catchment, Cwmbran Centre serves affluent families to the east, who will shop multiple destinations annually, and mid to lower affluent families to the west, who will be loyal customers shopping on a regular basis.

Catchment	Total Population	Penetration (%)
Primary	112,875	62
Secondary	190,700	19
Tertiary	379,564	6
Total Catchment	683,139	87

Age Band	Percentage of Catchment Population	UK Average Percentage	Wales Average Percentage
0-15	19	19	18
16-24	9	11	11
25-44	24	26	24
45-64	27	26	26
65+	20	19	21

Source: Experian









## Location

Cwmbran is located in South Wales, approximately 6.5 miles North of Newport, 16 miles north east of Cardiff and 14 miles South of Abergavenny. Jcts 26 and 25a of the M4 motorway are approximately 4 miles to the south, with access being provided via the A4051 and A4042 respectively.

Cwmbran Railway Station is located within a 10 minutes walk of the town centre and provides a regular and direct service to Cardiff and Newport with journey times approximately 30 minutes and 10 minutes respectively.

Sat Nav Ref: NP44 1PB

# Visiting Cwmbran

#### Bv Bike

There are 6 cycle racks at various entrances to the centre.

## By Bus:

The bus station is right in the town centre on Glyndwr Road. There is also a bus stop near Asda.

## By Train:

Cwmbran station is less than a 10 minute walk.

## By Car:

From the M4, take jct 25a or 26 and follow signs to Cwmbran. There are more than 3,500 free car parking spaces. The taxi rank is situated on the east side of General Rees car park, near The Parade.



## **CWMBRAN**

Owned and Managed by



01384 400123



Adam Martin 07825 091440 AMartin@lcpproperties.co.uk

# Viewing

Strictly via prior appointment with the appointed agent:



Phil Gwyther 07775 910994 philip@ejhales.co.uk



Mark Crookes 07831 265072 mcrookes@mcmullenre.com

Peter Barker 07960 978795 pbarker@mcmullenre.com

28-05-25 MAY25